

International Journal of Plant & Soil Science

Volume 35, Issue 15, Page 181-191, 2023; Article no.IJPSS.101425 ISSN: 2320-7035

# Influence of Foliar Application of Seaweed Extract and Humic Acid on Growth, Yield and Quality of Strawberry (*Fragaria* × *ananasa* Duch) cv. Winter Dawn

Gujja Rishitha <sup>a++\*</sup>, Annjoe V. Joseph <sup>b#</sup>, Vijay Bahadur <sup>b†</sup> and Kamatala Naveen <sup>a++</sup>

<sup>a</sup> Department of Horticulture (Fruit Science), Naini Agricultural Institute, SHUATS, Prayagraj, Uttar Pradesh-211007, India.
<sup>b</sup> Department of Horticulture, Naini Agricultural Institute, SHUATS, Prayagraj, Uttar Pradesh-211007, India.

#### Authors' contributions

This work was carried out in collaboration among all authors. All authors read and approved the final manuscript.

#### Article Information

DOI: 10.9734/IJPSS/2023/v35i153095

#### **Open Peer Review History:**

This journal follows the Advanced Open Peer Review policy. Identity of the Reviewers, Editor(s) and additional Reviewers, peer review comments, different versions of the manuscript, comments of the editors, etc are available here: <u>https://www.sdiarticle5.com/review-history/101425</u>

> Received: 05/04/2023 Accepted: 07/06/2023 Published: 12/06/2023

Original Research Article

#### ABSTRACT

The present investigation entitled "Influence of foliar spraying of Seaweed extract and Humic acid on growth, yield and quality of Strawberry (*Fragaria × ananasa* duch) cv. Winter dawn" was carried out in the Department of Horticulture, Sam Higginbottom University of Agriculture Technology &

<sup>†</sup> Associate Professor & Head;

Int. J. Plant Soil Sci., vol. 35, no. 15, pp. 181-191, 2023

<sup>++</sup> M.Sc. Scholar;

<sup>#</sup> Assistant Professor;

<sup>\*</sup>Corresponding author: E-mail: rishirishitha80@gmail.com;

Sciences Prayagraj. This experiment was conducted from November 2022 to March 2023. This experiment was conducted to evaluate the best treatment combination of Seaweed Extract and Humic acid concentration for producing the best quality strawberry. The experiment was laid out in Randomized Design having 9 treatments and replicated 3 times. The T<sub>9</sub> (SWE @ 8000ppm + Humic acid @ 3.0 g/L) recorded highest values in terms of growth parameters i.e. number of leaves (7.83, 15.58, 23.66, 30.08), plant height (7.88, 12.21, 15.25, 18.06), plant spread (13.38 E-W, 13.41 N-S; 15.4 E-W, 15.43 N-S; 21.55 E-W, 21.01 N-S; 24.44 E-W, 24.45 N-S) at different stages of growth i.e 30, 60, 90, and 120 days after planting as compared to  $T_1$  (control) and all other treatments. Plant treatment  $T_9$  also recorded earliest flowering (48.42 days) and earliest fruiting (70.42). Fruit weight (30.84g), fruit length (5.84cm) and diameter (4.05cm) were found superior followed by T<sub>8</sub> (SWE @ 7000ppm + Humic acid @ 3.0 g/L). Higher yield (343.52g) and higher number fruits per pant (20.66) were observed in T<sub>9</sub> and the lower yield and less number of fruits per plant in T<sub>1</sub> (control). In Fruit quality characters, higher TSS (11.13°B), lower acidity (0.58%) and high amount of ascorbic acid (60.16 mg/100 g) was observed in T<sub>9</sub> followed by T<sub>8</sub>. Higher concentrations of seaweed extract and humic acid have been found to have a more significant positive impact on the yield quality of strawberries, demonstrating their superiority in enhancing crop productivity.

Keywords: Strawberry; seaweed extract; humic acid.

#### 1. INTRODUCTION

The strawberry, scientifically known as Fragaria ananassa and belonging to the Rosacae family, [1] holds a significant position among fruit crops, approximately encompassing 20 different species. (Jiajun et al. 2006). The Fragaria genus comprises 17 additional species, including diploid, tetraploid, hexaploid, and octaploid variations. The cultivated strawberry is octaploid, with a chromosome count of 2n=8x=56 [1]. Renowned for its small, firm, pink to red, and aromatic fruit, the strawberry is highly perishable and finds applications in making jams, juices, and other high-quality products, apart from being consumed fresh. Strawberry plants propagate through runners, which are sent out by the mother plant when the root system becomes woody, thus enabling the enlargement of the plant. For optimal growth and development, strawberries require a daytime temperature ranging from 22°C to 23°C and a nighttime temperature of 7°C to 13°C. Frost and winter injuries can significantly reduce berry yield. Sandy loam soils with a pH range of 5.5 to 6.5 are ideal for strawberry cultivation. With its aggregate fruit structure, strawberries have become one of the most important soft fruits globally, second only to grapes. Their wide distribution is attributed to their genotypic diversity, highly heterozygous nature, and ability to adapt to diverse environmental conditions s [2]. Strawberry holds a prominent position as one of the most significant fruit crops worldwide. In recent years, it has gained tremendous popularity among Indian growers in the vicinity of towns and cities due to its lucrative prices and

high profitability. This surge in demand has led to a remarkable increase in both the cultivation area and production of strawberries [3,4], (Singh et al. 2006); [5]. In India, the National Bureau for Plant Genetic Resources introduced strawberries at Regional Research Station in Shimla. the Currently, strawberries are grown in Shimla, Bilaspur, Kangra, Kullu, Palampur (Himachal Pradesh), Dehradun, Nainital, Srinagar, parts of West Bengal, and extended to Pune and Mahabaleshwar (Maharashtra), Bengaluru, and Coorg (Karnataka). They are primarily cultivated as a winter crop from October to March. Maharashtra is the leading producer of strawberries in India. accounting for approximately 85 percent of the total production. In 2020, global strawberry production reached 8.9 million tonnes, with China leading at 38 percent (3.3 million tonnes), followed by the USA (1.1 million tonnes) (FAOSTAT, 2023). Ripe strawberries consist of approximately 89.5% water, 3.7%-8.5% sugar, 0.4% ash, and high levels of pectin (0.5%-1.36%), but they do not contain starch [6]. These fruits are a rich source of vitamins and minerals (Singh et al., 2007), providing a fairly good amount of vitamin A (60 IU/100g of edible portion) and vitamin C (30-120mg/100g of edible portion) [7]. Ripe strawberries attain an attractive red color upon maturity, mainly due to the presence an anthocyanin called pelargonidin 3of monoglucoside, along with traces of cyanidin [8]. The high pectin content, primarily in the form of calcium pectate, makes strawberries excellent for jelly-making [9]. Additionally, the fruit contains total soluble solids (7-12%), total sugars (5.0%), and acids (0.90-1.85%) [10].

In modern agriculture, there is a growing interest in using water-soluble fertilizers for multi-nutrient foliar feeding [11-13]. This method effectively corrects nutrient deficiencies, as the nutrients are easily absorbed by plants. Foliar feeding minimizes environmental pollution, optimizes utilization, and enhances nutrient sugar production during times of stress. It also improves plant production, yield, and quality, particularly in situations where there is limited nutrient uptake from the soil and competition for carbohydrates among plant organs [14-18]. Compared to traditional soil applications, foliar application offers rapid nutrient correction and better control over plant responses. The use of water-soluble fertilizers and humic acid has shown promising results in increasing strawberry production and quality, making it an important technique in modern agriculture [19-22]. Humic compounds have been found to enhance soil structure [23] and promote the growth of soil microbes [24]. They also increase the cation exchange capacity of the soil, which is crucial for nutrient availability to plants [25] Moreover, these compounds indirectly benefit plant roots by providing essential macro and micronutrients, thereby improving soil fertility [26]. Additionally, when plants face water stress, the application of foliar sprays containing humic molecules has been shown to enhance leaf water retention, improve photosynthetic efficiency, and support antioxidant metabolism [27].

Bio stimulants refer to non-fertilizer products that have beneficial effects on plant growth and do not contain chemicals or synthetic plant growth regulators [28]. Macroalgae, also known as seaweeds, comprise approximately 10,000 species and contribute to 10% of global marine productivity [29]. In recent years, natural seaweeds have been increasingly replacing synthetic fertilizers. Various commercial seaweed extract products have been studied for their effects on fruit crops [30]. Seaweed extracts are marketed as liquid fertilizers and bio-stimulants due to their content of numerous growth regulators, including cytokinins [31], auxins [32], gibberellins [33], In addition to being rich in growth regulators, seaweed extracts also provide a wide range of macro and micronutrients that are vital for optimal plant growth and development. Seaweeds are primitive nonflowering plants that lack true roots, stems, and leaves. They encompass a wide range of species, estimated to be between 25,000 and 30,000, exhibiting great diversity [34]. Seaweeds are classified into three main groups based on

pigmentation: brown algae (Phaeophyta), red (Rhodophvta). algae and green algae (Chlorophyta) [35]. With a high water content of 80-90%, seaweeds possess carbohydrates that make up around 50% of their dry weight, 1-3% lipids, and 7-8% minerals. Protein content varies but can range from 10% to 47%, often containing essential amino acids in significant proportions [36]. Seaweeds are known for their abundance of polysaccharides, minerals, omega 3 and 6 polyunsaturated fatty acids (PUFA). vitamins, and bioactive substances such as polyphenols, which confer properties such as anti-hyperlipidemic, antihypertensive, and antibacterial effects [37].

#### 2. MATERIALS AND METHODS

experiment was conducted between The November 2022 and March 2023 at the Horticulture Research Farm, Department of Horticulture at Naini Agricultural Institute, Sam Higginbottom University Agriculture, of Technology and Sciences (SHUATS). The in Prayagraj institute is located (U.P.). situated at latitude 25° 39" 42" N, longitude 81<sup>0</sup>67"56" E, and an altitude of 98 meters above sea level.

Chart 1. List of treatments and their details				
used for the study				

Treatment symbol	Treatment detail		
T <sub>1</sub>	Control		
T <sub>2</sub>	Seaweed extract @1000ppm + Humic acid @3g/L		
T <sub>3</sub>	Seaweed extract @2000ppm + Humic acid @3g/L		
T <sub>4</sub>	Seaweed extract @3000ppm + Humic acid @3g/L		
T <sub>5</sub>	Seaweed extract @4000ppm + Humic acid @3g/L		
T <sub>6</sub>	Seaweed extract @5000ppm + Humic acid @3g/L		
T <sub>7</sub>	Seaweed extract @6000ppm + Humic acid @3g/L		
T <sub>8</sub>	Seaweed extract @7000ppm + Humic acid @3g/L		
T <sub>9</sub>	Seaweed extract @8000ppm + Humic acid @3g/L		

The experiment was carried out by applying a combination of seaweed extract and humic acid through foliar application on the winter dawn

variety of Strawberry. The experiment contained was performed in Randomized block design comprising 9 treatments replicated 3 times. The treatments used are as follows in Chart 1.

#### 3. RESULTS AND DISCUSSION

#### 3.1 Growth Parameters

In the study, the maximum number of leaves in strawberry plants at different time intervals (30, 60, 90, and 120 days after planting) were observed. The plants treated by treatment  $T_{9}$ , which consisted of Seaweed extract at 8000ppm and humic acid at 3g/lt, demonstrated the highest number of leaves 7.83, 15.58, 23.66, and 30.08 respectively. As the treatments progressed from lower to higher combinations, the number of leaves per plant exhibited a gradual increase. These findings align with previous research conducted by [38], thus reinforcing the consistency of the results. Accordingly, the plant height was recorded at various time intervals (30, 60, 90, and 120 days after planting). The treatment T<sub>9</sub>, which involved spraying Seaweed extract at 8000ppm and applying Humic acid at 3g/lt, resulted in the highest plant heights recorded: 7.88, 12.21, 15.25, and 18.06 respectively. Over time, as the plants grew, the treatment T<sub>9</sub> consistently displayed taller heights compared to the control group. These results highlight the positive impact of the Seaweed extract and Humic acid treatment on promoting plant growth, as observed in previous studies. The height of strawberry plants showed a significant improvement upon the application of SWE, possibly due to the growth regulators like cytokinin and nutrients present in it. These components may have influenced the cellular metabolism of the plants, resulting in enhanced growth and vitality. As reported by [39] tomato plants treated with red, brown and green species of seaweed extract resulted in increased plant height and overall increase in biomass. Similar to plant height, the plant spread of strawberry plants was also measured at various time intervals (30, 60, 90, and 120 days after planting). The treatment T9, which involved applying Seaweed extract at 8000ppm and humic acid at 3g/lt, resulted in the maximum plant spread in both the East-West and North-South directions. The observations recorded were 13.38, 15.4, 21.55, and 24.44 in the East-West direction, and 13.41, 15.43, 21.01, and 24.45 in the North-South direction, respectively, at the corresponding time intervals. These

findings indicate that the higher combination of seaweed extract and humic acid T<sub>9</sub> positively influenced the lateral growth and overall spread of the strawberry plants. The observed increase in shoot characteristics of the strawberry plants could potentially be attributed to the presence of macronutrients found in seaweed extracts. Macronutrients, such as nitrogen, potassium, and phosphorus, play vital roles in plant nutrition, supporting growth and development [40]. Additionally, the auxin content present in seaweed extracts may contribute to cell division and enlargement, ultimately leading to enhanced shoot growth and an increase in the number of leaves [41]. Furthermore, the addition of humic acid to the treatment regimen enhances soil porosity and improves the growth of the root system. This, in turn, aids in nutrient absorption, subsequently resulting in increased shoot growth [42].

# 3.2 Phenological Parameters

The plants treated with treatment T<sub>9</sub> (SWE @8000ppm + Humic acid @g/lt) showed the fastest appearance of the first flower, taking only 48.42 days. On the other hand, the untreated plants took the longest time, with 62 days for the first flower to appear. The accelerated flowering observed in the plants treated with SWE may be attributed to the presence of growth regulators such as cytokinin and auxin, which are known to promote early flowering in strawberries [43]. Seaweed extract contains natural growth regulators like cytokinin and indole acetic acid, which are thought to enhance flower initiation and induce early flowering [44,45], (Battacharyya et al. 2015). Similarly, the treated plants with a higher concentration of seaweed extract and humic acid (T<sub>9</sub>) exhibited early fruit appearance, taking only 70.42 days. In contrast, the untreated plants showed delayed fruit appearance, taking 84.75 days. Seaweed extract has been recognized for its ability to stimulate early flowering and fruit set in various crops, possibly due to promoting robust plant growth during the initial stages of plant development [46].

# 3.3 Yield Parameters

The yield of the plants was assessed based on the number of fruits per plant and the total fruit production per plant. The plants treated with a higher concentration of seaweed extract and humic acid ( $T_9$ ) displayed the maximum number of fruits, with 20.06 fruits per plant. In contrast, the untreated plants had the minimum number of fruits, with only 11.41 fruits per plant. This study reveals that the application of seaweed extract and humic acid improves the yield compared to untreated and low concentration treated plants. Furthermore, the total fruit production per plant was measured, and treatment T<sub>9</sub> exhibited the highest yield, producing 343.52 grams of fruits per plant. On the other hand, treatment  $T_1$ , which consisted of untreated plants, recorded the lowest total fruit production per plant, with 173.14 grams. These findings highlight the positive impact of seaweed extract and humic acid treatments on enhancing the overall fruit yield. Seaweed contains essential macro elements such as nitrogen (N), phosphorus (P), potassium (K), and manganese (Mn) that fulfill the mineral requirements of plants for crucial processes like photosynthesis, respiration, cell division, and elongation. Additionally, seaweed plays a vital role in providing micro elements like iron (Fe). zinc (Zn), copper (Cu), and manganese (Mn), which are necessary for protein synthesis, chlorophyll production, the synthesis of the hormone IAA (indole-3-acetic acid) responsible for elongation, and cell division. These elements contribute to an increased amount of processed food and its accumulation within the plant, supporting overall growth and development [47].

# 3.4 Fruit Quality Characters

The fruit quality characteristics, including fruit weight, fruit length, fruit diameter, TSS (Total Soluble Solutes), acidity, and ascorbic acid content, were assessed through chemical analysis of selected fruits. The fruits harvested from plants treated with T<sub>9</sub> showed the maximum fruit weight (30.84 g), length (5.84 cm), and diameter (4.05 cm). In this study, the foliar application of seaweed extract significantly increased fruit length, breadth, and weight compared to the control group. Seaweed extract is known to contain cytokinins, auxins, and betaines, which may have influenced cell division during the early stages of fruit growth. The presence of Seaweed extract might have also affected the endogenous auxin concentration in developing fruits, leading to increased receptacle enlargement and consequently larger fruit size. These findings are consistent with previous studies. Noorie and Keathley [48] reported that

Seaweed extract applications in Thompson seedless grapes resulted in a 13% increase in berry size and a 39% increase in berry weight compared to the control. Similar results were observed by [49] in kiwifruit, [50] in strawberries and [51] in pears. These studies demonstrated the positive effects of Seaweed extract on enhancing fruit size and weight in various crops.

The fruits harvested from plants treated with a higher concentration of seaweed extract and humic acid (T<sub>9</sub>) exhibited the highest content of total soluble solute, measuring 11.13 ºB. In contrast, the lowest total soluble solute content of 6.43 °B was recorded in fruits from untreated plants. These findings align with previous studies conducted by [52] in mango, [53] in watermelon, [54] in grapes, [55] in Valencia orange, and [56] in strawberries. The increase in total soluble solids can be attributed to the higher carbohydrate content in strawberry plants treated with seaweed extract, as suggested by [56]. Additionally, the study observed that the minimum acidity percentage of 0.58% was recorded in fruits from  $T_9$ , while the maximum acidity percentage of 0.91% was recorded in T<sub>1</sub> (untreated plants). The results indicate that the acidity value increased in the control group, possibly due to a lesser breakdown of metabolites in the fruits of untreated plants. These findings align with the research of [57] in grapes, [55] in Valencia orange, and [57] in bananas, which also reported reduced acidity in with plants treated seaweed extract. Furthermore, the study found that the maximum ascorbic acid content of 60.16 mg/100g was present in T<sub>9</sub>, while the minimum content of 52.13 mg/100g was found in  $T_1$  (untreated plants). Application of seaweed extract significantly increased the ascorbic acid content in fruits compared to the control group. These results are consistent with the findings of [54], who reported higher ascorbic acid contents in grapevines treated with a mixture of amino acids and Ascophyllum nodosum extract. Similar results were also reported by (Saeid Eshghi et al. 2013) study on strawberries. Overall, these findings support the positive impact of seaweed extract treatment on the total soluble solute content, acidity percentage, and ascorbic acid content of fruits, as observed in various plant species across different studies.

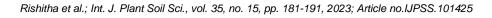
Treatment symbol	No of leaves				
-	(30DAP)	(60DAP)	(90DAP)	(120DAP)	
T <sub>1</sub>	2.5	5.08	11.08	19.33	
T <sub>2</sub>	3.58	9.42	16.92	25.08	
T <sub>2</sub> T <sub>3</sub>	4.16	10.25	16.66	24.92	
$T_4$	4.25	10.75	17.75	25.17	
T <sub>5</sub>	4.16	10.08	17.92	25.42	
T <sub>6</sub>	3.66	11.58	20.25	24.25	
T <sub>7</sub>	4.08	8.92	19.08	24.92	
	4.67	10.25	21	24	
T <sub>8</sub> T <sub>9</sub>	7.83	15.58	23.66	30.08	
F-Test	S	S	S	S	
S.E.(m)(±)	0.35	0.42	0.71	0.32	
CD (5%)	1.05	1.26	2.13	0.96	
CV	14.12	7.14	6.76	2.23	

Table 1. Variability in number of leaves in different treatments

Treatment symbol	Phenologica	I character	Yield characters		
	Days to first flowering (Days)	Days to first fruiting (Days)	No of fruits per plant	total fruit production/plant (g)	
T <sub>1</sub>	62	84.75	11.41	173.14	
T <sub>2</sub>	58.92	83	11.91	191.52	
T <sub>3</sub>	59.08	83	12.75	213.41	
$T_4$	59.33	83.33	14.58	230.59	
T <sub>5</sub>	58.5	80.83	16	247.85	
T <sub>6</sub>	56.5	78.33	17.42	262.3	
$T_7$	55.58	76.5	18	292.16	
T <sub>8</sub>	52.08	73.83	19.42	312.29	
T <sub>9</sub>	48.42	70.42	20.66	343.52	
F-Test	S	S	S	S	
S.E.(m)(±)	0.56	0.39	0.18	1.3	
CD(5%)	1.69	1.19	0.54	1.85	
CVÌ	1.72	0.86	1.99	0.89	

Table 3. Variability in Fruit Quality Characters in different treatments

Treatment symbol	Fruit Quality Characters						
	Fruit weight (g)	Fruit length (cm)	Fruit Diameter (cm)	TSS ( <sup>o</sup> brix)	Acidity (%)	Ascorbic acio (mg/100g)	
T1	11.1	3.03	2.75	6.43	0.91	52.13	
T2	14.42	3.12	3.01	7.17	0.86	53.16	
Т3	17.64	3.42	3.15	7.43	0.83	55.33	
Τ4	19.94	3.8	3.26	8	0.79	55.8	
T5	23.02	4.13	3.45	8.6	0.75	56.13	
Т6	24.68	4.28	3.57	9.26	0.7	56.83	
T7	26.28	4.81	3.67	9.63	0.66	57.06	
Т8	28.11	5.12	3.89	10.67	0.64	58.06	
Т9	30.84	5.84	4.05	11.13	0.58	60.16	
F-Test	S	S	S	S	S	S	
S.E.(m)(±)	0.132	0.03	0.02	0.18	0.01	0.36	
CD(5%)	0.39	0.1	0.07	0.56	0.02	1.08	
CVÌ	1.05	1.44	1.19	3.7	2.2	1.12	



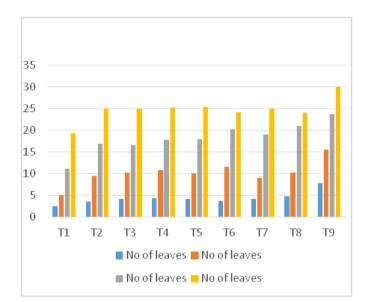


Fig. 1. Growth parameters

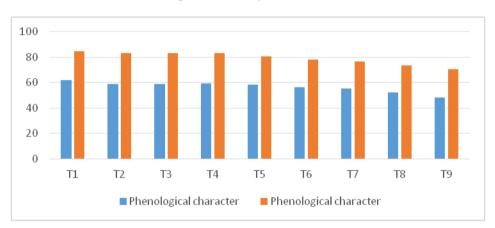


Fig. 2. Phenological parameters

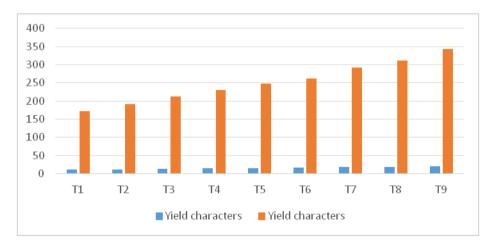


Fig. 3. Yield characters

Rishitha et al.; Int. J. Plant Soil Sci., vol. 35, no. 15, pp. 181-191, 2023; Article no.IJPSS.101425

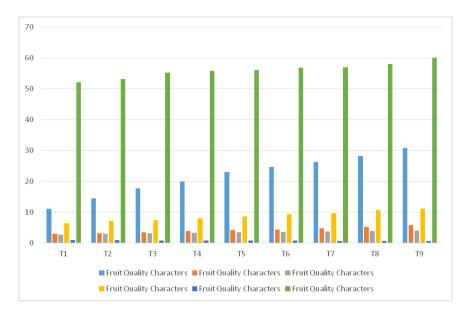


Fig. 4. Fruit quality characters

# 4. CONCLUSION

From this experiment it could be concluded that, the usage of higher concentrations of seaweed extract and humic acid, specifically in treatment T<sub>o</sub> (SWE @ 8000ppm + Humic acid @ 3.0 g/L). has shown remarkable effects on the growth parameters and yield quality of strawberries. T<sub>9</sub> exhibited superior results in terms of number of leaves, plant height, plant spread, flowering, fruiting, fruit weight, fruit length, fruit diameter, yield, and number of fruits per plant. Additionally, T<sub>9</sub> demonstrated higher total soluble solids (TSS), lower acidity, and higher ascorbic acid content in the fruits. These findings highlight the significant positive impact of seaweed extract and humic acid on strawberry production, indicating their potential to enhance crop productivity.

# **COMPETING INTERESTS**

Authors have declared that no competing interests exist.

# REFERENCES

- 1. Hummer KE, Nathewet P, Yanagi T. Decaploidy in *Fragaria iturupensis* (Rosaceae). American Journal of Botany. 2009;96(3):713-6. DOI: 10.3732/ajb.0800285. PMID: 21628226
- 2. Sharma RR, Sharma VP. Plant growth and albinism disorder in different strawberry

cultivars under Delhi conditions. Indian Journal of Horticulture. 2004;61(1): 92-93.

- 3. Sharma VP, Sharma RR. The strawberry. Indian Council of Agricultural Research (ICAR) New Delhi, India; 2004.
- Sharma RR, Hare, Krishna, Patel VB, Anil, Dahuja, Rajbir, Singh. Fruit calcium content and lipoxygenase activity in relation to albinism disorder in strawberry, Scientia Horticulturae. 2006;107(2), ISSN 0304-4238.
- Rajbir Singh RR, Sharma SK, Tyagi. Preharvest foliar application of calcium and boron influences physiological disorders, fruit yield and quality of strawberry (*Fragaria×ananassa* Duch.), Scientia Horticulturae. 2007;112(2), ISSN 0304-4238.
- Herrmann K. Constituents of fruits and vegetables: 50 tables and summaries, 97 formulas. Stuttgart (Hohenheim): Ulmer; 2001.
- Sharma K, Negi M. Effect of organic manures and inorganic fertilizers on plant growth of strawberry (*Fragaria x ananassa*) cv. Shimla delicious under mid-hill conditions of Uttarakhand. Journal of Pharmacognosy and Phytochemistry. 2019;8(2):1440-1444.2007,40,374–382.
- Silva F, Escribano T, Alonso J, Rivas-Gonzalo J, Santos-Buelga C. Anthocyanin pigments in strawberry. Lwt-Food Science and Technology. 2007;40: 374–382.

- 9. Mitra SK. The strawberry In: Temperate fruits, Horticulture and Allied Publishers. Calcutta, India. 1991; 549-596.
- Sahana BJ, Madaiah D, Sridhara S, 10. Pradeep S, Nithin KM. Study on effect of organic manures on quality and biochemical traits of strawberry (Fragariax ananassa Duch.) under naturally ventilated polyhouse. International Journal of Current Microbioloav and Applied Sciences. 2020:9(10):2692-2698.
- Abdulraheem SM. Effect of nitrogen fertilizer and seaweed extracts on vegetative growth and yield of cucumber. – Diyala. Journal of Agriculture Science. 2009;1:134-145.
- 12. Dhriti B, Mahbobeh ZB, Pramod R, Balakrishnan P. Seaweed extracts as biostimulants in horticulture, Scientia Horticulturae. 2015;196:39-48. ISSN 0304-4238.
- Childers NF, Morris JR, Sibbett GS. Modern Fruit Science Orchard and Fruit Culture. Horticulture Publication, Gainesville, Florida, USA. 1995;22.
- 14. Eshaghi S, Garazhian M. Improving growth, yield and fruit quality of strawberry by foliar and soil drench applications of humic acid. Iran Agricultural Research. 2015;34(1):14-20.
- 15. Izhar U, Muhammad S, Syed TS, Sajid K, Zafar I, Fazal IW, Ehtisham UH, Sayyed HAS, Rahmatullah K. Influence of humic acid on growth and yield of strawberry cv. chandler. Pure and Applied Biology. 2017;6(4):1171-1176.
- 16. Lei J, Dai H, Tan C, Deng M, Zhao M, Qian Y. Studies on the Taxonomy of the Strawberry (Fragaria) Species Distributedin China [J]. Acta Horticulturae Sinica. 2006;33(1):1-5.
- Larson KD. Strawberry. (In) Handbook of Environmental Physiology of Fruit Crops, Vol 1, Temperate Fruits. 1994;271–97.
- Schaffer B, Andersen PC (Eds). CRC Press, BocaRaton, Fla. Larson K D. Strawberry. (In) Handbook of Environmental Physiology of Fruit Crops, Temperate Fruits. 1994;1: 271–97.
- Schaffer B, Andersen PC (Eds). CRC Press, BocaRaton, Fla. Larson KD. Strawberry. (In) Handbook of Environmental Physiology of Fruit Crops, Temperate Fruits. 1994;1: 271–97.
- 20. Nabti E, Jha B, Hartmann A. Impact of seaweeds on agricultural crop production

as biofertilizer. International Journal of Environmental Science and Technology. 2017;14:1119–1134.

- Rajbir Singh RR, Sharma RK. Goyal. Interactive effects of planting time and mulching on 'Chandler' strawberry (*Fragariaxananassa* Duch.), Scientia Horticulturae. 2007;111(4):344-351. ISSN 0304-4238.
- 22. Singh R, Sharma VP. Prospects of growing strawberry in the plains. Indian Horticulture. 1970;15(3):13-21.
- Piccolo A, Pietramellara G, Mbagwu J. Use of humic substances as soil conditioners to increase aggregate stability. Geoderma. 1997;75:267–277.
- 24. Guo XX, Liu HT, Wu SB. Humic substances developed during organic waste composting: formation mechanisms, structural properties, and agronomic functions. Science of the Total Environment. 2009;662:501–510.
- 25. Farahi MH, Aboutalebi A, Eshghi S, Dastyaran M, Yosefi F. Foliar application of humic acid on quantitative and qualitative characteristics of 'Aromas' strawberry in soilless culture. Agricultural Communications. 2013;1(1):13-16.
- 26. Tan KH. Chemical composition of humic acid matter. Humic acids in soil and the environment. Principles and Controversies. Marcel and Dekker, New York. USA; 2003.
- 27. Jiu CF, Dao QY, Quing SW. Physiological effects of humic acid on drought resistance of wheat (in Chinese), Yingyong Shengtai Xuebao. 1995;6:363–367.
- 28. Russo RO, Berlyn GP. The use of organic biostimulants to low input sustainable agriculture. Journal of Sustainable Agriculture. 1990;1:9–42.
- 29. Craigie JS. Seaweed extract stimuli in plant science and agriculture. Journal of Applied Phycology. 2011;23:371–393.
- Khan W, Rayirath UP, Subramanian S, Jithesh MN, Rayorath P, Hodges DM, Critchley AT, Raigie JS, Norrie J, Prithiviraj B. Seaweed extracts as biostimulants of plant growth and development. Journal of Plant Growth Regulation. 2009;28: 386-399.
- Durand, Brian X, Meyer CThe effect of marine bioactive substances (N PRO) and endogenous cytokinins on nitrate reductase activity in Arabidopsis thaliana. Physiologia Plantarum. 2003;119:489-493.

- 32. Sahoo D. Farming the ocean. In: Seaweeds Cultivation and Utilization. Aravali Books International. New Delhi, India. 2000;40.
- Strik W, Staden VJ. Isolation and identification of cytokinins in a new commercial seaweed product made from *Fucus serratus* L. Journal of Applied Phycology. 1997;9:327-330
- Shyamala V, Ebciba C, Santhiya R, Thangaraju N. Phytochemical screening and in vitro antibacterial, antioxidant and anticancer activity of *Amphiroa fragilissima* (Linneaus) J V Lamoroux. International Journal of Innovative Research in Science Engineering and Technology. 2014;3: 12933-12948.
- 35. Meillisa A, Siahaan E, Jung-Nam P, Woo HC, Byung-Soo C. Effect of subcritical water hydrolysate in the brown seaweed Saccharina japonica as a potential antibacterial agent on food-borne pathogens. Journal of Applied Phycology. 2013;25.

Available: 10.1007/s10811-013-9973-y.

- El-Said GF, El-Sikaily A. Chemical composition of some seaweed from Mediterranean Sea coast, Egypt. Environmental Monitoring Assessment. 2013;185:6089–6099.
- Chan PT, Matanjun P, Yasir S, Tek ST. Oxidative stress biomarkers in organs of hyper lipidaemic and normal rats fed tropical red seaweed, *Gracilaria changii*. Journal of Applied Phycology. 2015;28. Available: 10.1007/s10811-015-0670-x.
- 38. Alkharpotly AA, Mohamed RA, Shehata MN, Awad AAM. Impact of humic acid soil application and seaweed extract foliar spray on growth, yield and fruit quality of strawberry plants grown under Aswan conditions. Journal of Soil Sciences and Agricultural Engineering. 2017;8:307-315.
- Ramkissoon A, Ramsubhag A, Jayaraman J. Phytoelicitor activity of three Caribbean seaweed species on suppression of pathogenic infections in tomato plants. Journal of Applied Phycology. 2017;29: 1-10.

Available: 10.1007/s10811-017-1160-0.

 Attememe JYA. The effect of humic acid and sea weed extracts on the growth, chemical characteristics and oil characteristics of *Rosmarinus officinalis* L. the 6th scientific conference, Biology Dept., College of Education, University of Tikrit. Plants Sci.. 2009;1-17.

- 41. Gollan JR, Wright JT. Limited grazing pressure by native herbivores on the invasive seaweed caulerpa. Taxi folia in a temperate. Australia Estuary Marine and Freshwater Research. 2006;57(7):685-694.
- 42. Garcia MCV, Estrella FS, Lopez MJ, Moreno J. Influence of compost amendment on soil biological properties and plants. Dynamic Soil, Dynamic Plant. 2008;1:1-9.
- 43. Hou ZX, Huang WD. Immunohistochemical localization of IAA and ABP1 in strawberry shoot apexes during floral induction. Planta. 2005;222:678-687.
- 44. Chapman VJ, Chapman DJ. Seaweeds and their uses, 3rd edn. Chapman and Hall, London. 1980;334.
- 45. Hegab MY, Sharawy AMA, El- Saida SAG. Effect of Algae extract and mono potassium phosphate on growth and fruiting of Balady orange trees. Minia Journal of Agricultural Research and Developoment. 2005;25(1):50- 72.
- 46. Rana VS, Sharma V, Sharma S, Rana N, Kumar V, Sharma U, Almutairi KF, Avila-Quezada GD, Abd\_Allah EF, Gudeta K. Seaweed Extract as a Biostimulant Agent to Enhance the Fruit Growth, Yield, and Quality of Kiwifruit. Horticulturae. 2023;9: 432.
- Al-Temimi H, Ali A, Muhsin Z. Effect of humic acid and seaweed extract (ALGA) on growth characteristics and nutrient content of local apricot seedlings *Prunus armeniaca* L. IOP Conference Series: Earth and Environmental Science. 2019;388:012071. Available: 10.1088/1755-1315/388/1/012071.
- 48. Norrie J, Keathley JP. Benefits of *Ascophyllum nodosum* marine plant extract applications to Thompson seedless grape production. *Acta Horticulturae.* 2006;727: 243-247.
- 49. Chouliaras V, Gerascapoulos D. Effects of seaweed extract on fruit growth, weight and maturation of 'Hayward' kiwifruit. Acta Horticulturae. 1997;2:485-489.
- Roussos P, Nikoleta-Kleio D, Damvakaris T. Strawberry fruit quality attributes after application of plant growth stimulating compounds. Scientia Horticulturae. 2009;119?:138-146. Available: 10.1016/j.scienta.2008.07.021.
- 51. Colavita GM, Spera N, Blackhall, Sepulveda GM. Effect of seaweed extract

on pear fruit quality and yield. Acta Horticulturae. (ISHS). 2011;909:601-607.

- 52. El-Motty E, Shahin M, El-Shiekh M, Abd-El-Migeed M. Effect of algae extract and yeast application on growth, nutritional status, yield and fruit quality of Keitte mango trees. Agriculture and Biology Journal of North America. 2010;1:421-429. Available:10.5251/abjna.2010.1.3.421.429.
- Abdel-Mawgoud AMR, Tantaway A, Hafez, Magda, Habib, Hoda. Seaweed Extract Improves Growth, Yield and Quality of Different Watermelon Hybrids. Research journal of Agriculture and Sciences. 2010;6(2):161-168
- 54. Khan AS, Ahmad B, Jaskani MJ, Ahmad R, Malik AU. Foliar application of mixture of amino acids and seaweed (*Ascophylum nodosum*) extract improve growth and physico-chemical properties of grapes.

International Journal of Agriculture and Biology. 2012;14:383-388.

- 55. Ahmed FF, Mansour AEM, Montasser MAA, Merwad MA, Mostafa EAM. Response of Valencia orange trees to foliar application of roselle, turmeric and seaweed extracts. Journal of Applied Sciences Research. 2013;9:960-964.
- 56. El-Miniawy SM, Ragab ME, Youssef SM, Metwally AA. Influence of Foliar Spraying of Seaweed Extract on Growth, Yield and Quality of Strawberry Plants. Journal of Applied Sciences Research. 2014;10: 88-94.
- 57. EI-Moniem EAA, Abd-Allah ASE. Effect of green alga cells extract as foliar spray on vegetative growth, yield and berries quality of supervine. American-Eurasian Journal of Agricultural and Environmental Sciences. 2008;4:427-433.

© 2023 Rishitha et al.; This is an Open Access article distributed under the terms of the Creative Commons Attribution License (http://creativecommons.org/licenses/by/4.0), which permits unrestricted use, distribution, and reproduction in any medium, provided the original work is properly cited.

Peer-review history: The peer review history for this paper can be accessed here: https://www.sdiarticle5.com/review-history/101425